



Rotary Screw Compressors CSD / CSDX Series

With the world-renowned SIGMA PROFILE ${f D}^{a}$

Free air delivery from 1.07 to 16.16 m³/min, Pressure 5.5 to 15 bar



CSD(X) Series

CSD/CSDX – Setting the standard

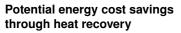
KAESER KOMPRESSOREN pushes the boundaries of compressed air efficiency once again with its latest generation of **CSD** and **CSDX** series rotary screw compressors. The value-added user benefits are immediately apparent just by taking a quick glance at the the completely redesigned compressor enclosure.

CSD/CSDX – Quadruple savings

Kaeser's new CSD and CSDX rotary screw compressor ranges provide significant energy savings in four ways: 1. new low-speed SIGMA PROFILE airends equipped with flow-optimised rotors have enabled specific power to be reduced by up to 6 % compared with previous models. 2. enjoy the benefits that premium efficiency IE3 drive motors have to offer (use of these motors will become mandatory in the EU from 01.01.2015). 3. Kaeser's 1:1 drive design eliminates the transmission losses associated with gear or V-belt driven systems, as the motor directly drives the airend. 4. The newly developed PC-based "SIGMA CONTROL 2" compressor controller enables compressor performance to be precisely matched to actual air demand thereby allowing additional energy savings.

Ease of maintenance ensures savings

There's much more to KAESER's latest system design than initially meets the eye: The new internal



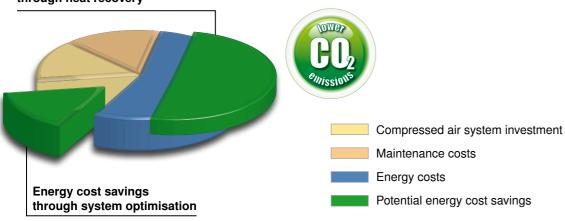
component layout not only ensures even greater efficiency, but also allows direct access to all service and maintenance points from the front of the unit. This saves both time and money when it comes to servicing.

Perfect partners

CSD and CSDX series rotary screw compressors are the perfect choice for high efficiency compressed air systems in industrial settings. The internal SIGMA CONTROL 2 compressor controller offers numerous communication channels, which allows seamless communication with advanced master controllers, such as KAESER's SIGMA AIR MANAGER, and in-house centralised control systems. This enables simple setup and achieves unprecedented levels of efficiency.

Effective cooling

KAESER's innovative cooling concept features external coolers to provide significant user advantages: Because the ambient air that is drawn in is not "pre-warmed", it provides significantly enhanced cooling performance. Moreover, cooler status can be checked at a glance and cleaning of these compact units couldn't be easier.



Modular design – Impressive performance







CSD(X) Series KAESER quality and efficiency for every need



SIGMA PROFILE D* airend

At the heart of every CSD/CSDX system lies a premium quality airend featuring KAESER's SIGMA PROFILE rotors. Operating at low speed, Kaeser's airends are equipped with flow-optimised rotors for superior efficiency.



Maximum efficiency: IE3 motors

Kaeser rotary screw airends are powered by IE3 drive motors for maximum performance and reliability. These motors will become obligatory in the EU from 01.01.2015, but users can already enjoy the benefits that these premium efficiency motors have to offer by choosing Kaeser compressors.

KAESER Compressors



SIGMA CONTROL 2

The SIGMA CONTROL 2 ensures efficient control and system monitoring. The large display and RFID reader ensure effective communication and maximum security. Multiple interfaces provide exceptional flexibility. The SD card slot makes updates quick and easy.



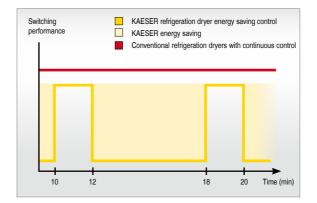
Service-friendly savings

Excellent accessibility to all maintenance and servicerelevant components minimises maintenance effort and therefore costs. KAESER's newly developed centrifugal separator with electronic condensate drain is fitted as standard.



CSD(X) T Series

Premium compressed air quality with integrated refrigeration dryers



Energy-saving control

The integrated refrigeration dryer in CSD(X)-T units provides high-efficiency performance thanks to its energy-saving control. In other words, the dryer is active only when compressed actually needs to be dried: This approach therefore achieves the required compressed air quality with maximum efficiency.



Optimised dryer performance

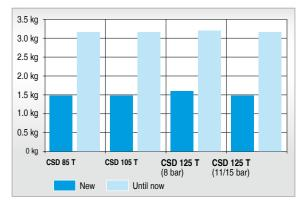
Before flowing into the refrigeration dryer, the compressed air from the compressor passes through KAESER's newly developed centrifugal separator which efficiently removes accumulating condensate. This consequently reduces dryer energy consumption.

KAESER Compressors



Dual cooling

Two independent fans and a separate enclosure ensure high thermal reserve for the integrated refrigeration dryer. This allows the required compressed air quality to be reliably maintained at all times even at high ambient temperatures.



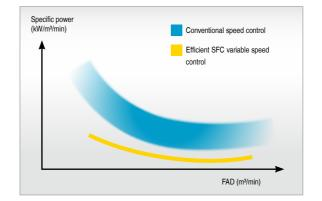
Minimal refrigerant required

The refrigeration dryers in KAESER's new CSD(X)-T units require approximately 50 percent less refrigerant than conventional dryers. This not only saves costs, but is also significantly more environmentally compatible.



CSD(X) SFC Series Variable speed control

perfected



Optimised specific power requirement

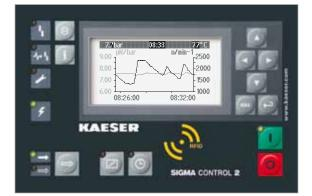
In any compressed air installation, it is the variable speed controlled compressor that operates longer than any other unit within the system. CSD(X)-SFC models were therefore built with maximum efficiency in mind and are designed to prevent extreme high speed operation. This saves energy, maximises service life and enhances reliability.



SFC module from Siemens


Siemens frequency converters are used in KAESER's speed controlled compressors for several reasons: They provide seamless communication between the SFC control cabinet and the compressor controller, thereby ensuring maximum efficiency at all times.





Pressure always in view

Operating pressure can be consistently maintained within ±0.1 bar. In turn, the consequent ability to reduce maximum system pressure also reduces energy costs. The relationship between pressure consistency and speed can be viewed directly on the SIGMA CONTROL 2 display.



Zero Interference:

The SFC control cabinet and SIGMA CONTROL 2 are Class A1 tested and certified as per electromagnetic compatibility regulation EN 55011, both as individual components and as an integrated system.





Equipment

Complete unit

Ready for operation, fully automatic, super-silenced, vibration damped, all panels powder coated. Can be used in ambient temperatures up to +45°C. Service-friendly design: Motor bearings can be lubricated externally (also applies to fan motor).

Airend

Genuine KAESER single-stage rotary screw airend with SIGMA PROFILE rotors and cooling-fluid injection for optimised rotor cooling. 1:1 direct drive.

steel.

Refrigeration

dryer ('T' models)

Scroll refrigerant compressor with

energy-saving shutdown feature; linked

to operational status of the compressor

when inactive. Alternatively, continu-

ous operation can be selected on site.

With energy-saving condensate drain,

minimised refrigerant volume.

Fluid and air flow

Dry-air filter with pre-separation, inlet silencer, pneumatic inlet and vent valves, cooling-fluid separator reservoir with three-stage separator system, pressure release valve, minimum pressure / check valve, thermostatic valve and eco fluid-filter in the coolant circuit,



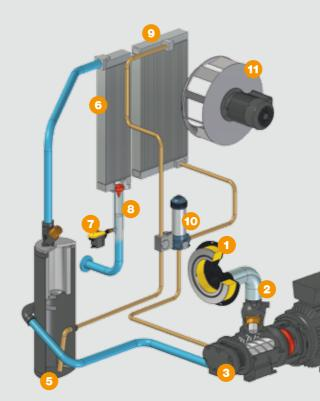
Electrical components

Premium efficiency IE3 drive motor with PT-100 coil temperature sensor for motor monitoring, ventilated control cabinet to IP 54, automatic star-delta protection, overload relay, control transformer. SFC version also equipped with frequency converter.

SIGMA CONTROL 2

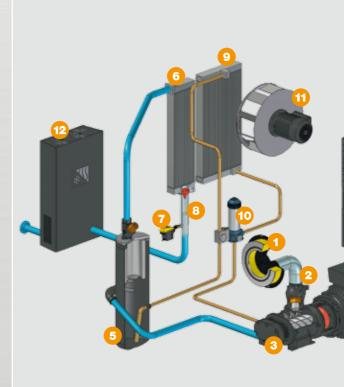
"Traffic light" LED indicators show operational status at a glance, plain text display, 30 selectable languages, soft-touch keys with icons, fully automated monitoring and control. Selection of Dual, Quadro, Vario, Dynamic and continuous control as standard. Interfaces: Ethernet; additional optional communication modules for: Profibus DP, Modbus, Profinet and Devicenet. SD-card slot for data-logging and updates. RFID reader, web server.

General design



Views

	Front view	Rear view	View from left	View from right	3-D view
CSD			-1110		
CSD T			□ □ 1110 - 4		
CSD T SFC					
		T (Distance		t mil	
CSDX			F 1290 →		
CSDX T	p2510		↓ 1290 →		
CSDX T SFC			⊢1290 –t		



KAESER Compressors

Standard version

1	Intake filter
2	Inlet valve
3	Airend
4	Drive motor
5	Fluid separator tank
6	Air aftercooler
7	Centrifugal separator
8	Condensate drain (Eco Drain)
9	Fluid cooler
10	Fluid filter
m	Radial fan





Т	SF	C	vei	rsi	on

Intake filter

2	Inlet valve
3	Airend
4	Drive motor
5	Fluid separator tank
6	Air aftercooler
7	Centrifugal separator
8	Condensate drain (Eco Drain)
9	Fluid cooler
10	Fluid filter
1	Radial fan
12	Integrated refrigeration dryer
13	Switching cabinet with integrated SFC frequency converter

Technical Specifications

Standard version

Model	Working pressure	FAD*) overall machine at working pressure	Max. working pressure	Rated engine power	Dimensions W x D x H	Air connection	Sound pressure level **	Weight		
	bar	m³/min	bar	kW	mm		dB(A)	kg		
	7.5 8.26	8.5								
CSD 85	10	6.89	12	45	1760 x 1110 x 1900	G 2	70	70 1250		
	13	5.50	15							
	7.5	10.14	8.5	55						
CSD 105	10	8.18	12		1760 x 1110 x 1900	G 2	71	1290		
	13	6.74	15							
	7.5	12.02	8.5					72 1320		
CSD 125	10	10.04	12	75	1760 x 1110 x 1900	G 2	72		72 1320	
	13	8.06	15							
	7.5	13.74	8.5							
CSDX 140	10	11.83	12	75	2110 x 1290 x 1950	G 2	71	1830		
	13	9.86	15							
	7.5	16.16	8.5							
CSDX 165	10	13.53	12	2 90 2110 x 1290 x 1950 G 2 72	72	72 1925				
	13	11.49	15							

SFC - Version with variable speed drive

Model	Working pressure	FAD*) overall machine at	Max. working	Rated engine power	Dimensions W x D x H	Air connection	Sound pressure	Weight									
		working pressure	pressure				level **										
	bar	m³/min	bar	kW	mm		dB(A)	kg									
	7.5	1.95 - 8.08	8.5					72 1260									
CSD 85 SFC	10	1.48 - 6.91	12	45	1760 x 1110 x 1900	G 2	72										
	13	1.07 - 5.92	15														
	7.5	2.19 - 9.85	8.5		1760 x 1110 x 1900												
CSD 105 SFC	10	1.90 - 8.35	12	55		G 2	73	73 1380	73 1380	73 1380	73	73	73	73 1380	73 1380	73 1380	1380
	13	1.36 - 6.88	15														
	7.5	2.84 - 12.00	8.5					74 1400									
CSD 125 SFC	10	2.05 - 10.53	12	75	1760 x 1110 x 1900	G 2	74		1400								
	13	1.79 - 8.75	15														
	7.5	3.39 - 13.17	8.5														
CSDX 140 SFC	10	2.81 - 11.33	12	75	2110 x 1290 x 1950	G 2	72	1835									
	13	1.90 - 9.73	15														
	7.5	3.84 - 15.84	8.5														
CSDX 165 SFC	10	3.29 - 13.84	12	90	2110 x 1290 x 1950	G 2	73	2025									
	13	2.70 - 11.70	15														

*) FAD in accordance with ISO 1217: 2009, Annex C: absolute inlet pressure 1 bar (a), cooling- and air inlet temperature 20 °C

**) Noise pressure level as per ISO 2151 and the basic standard ISO 9614-2, tolerance: ± 3 dB (A)

T - Version with integrated refrigeration dryer (refrigerant R 134a)

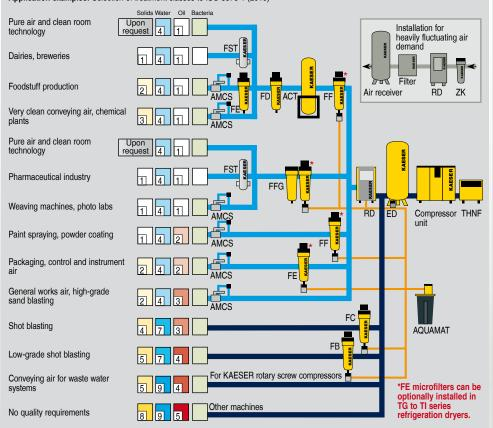
COMPRESSORS

T SFC - Version with variable speed drive and integrated refrigeration dryer



Choose the required grade of treatment according to your field of application: Air treatment using a refrigeration dryer (pressure dew point $+3^{\circ}$ C)

Application examples: Selection of treatment classes to ISO 8573-1 (2010)



Explanation THNF Bag filter Centrifugal separator ZΚ ECO DRAIN ED FB/FC Pre-filter Particulate filter FD FE / FF Microfilter FG Activated carbon filter FFG Activated carbon and microfilter combination RD Refrigeration dryer DD Desiccant dryers ACT Activated carbon adsorber FST Sterile filter, upon request Aquamat Aquamat AMCS Air-main charging system

Compressed air quality classes to ISO 8573-1(2010):

Solic	I partic	es/dust
-------	----------	---------

Wate

Class

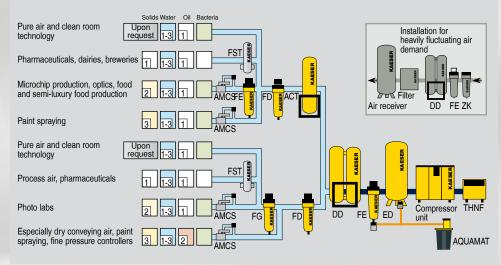
3

4

Class	max. particle count per m³ of a particle size with d [μm]*									
	$0.1 \le d \le 0.5$	0.5 ≤ d ≤ 1.0	$1.0 \le d \le 5.0$							
0	e.g. Consult KAESER regarding pure air and cleanroom technology									
1	≤ 20.000	≤ 400	≤ 10							
2	≤ 400.000	≤ 6.000	≤ 100							
3	Not defined	≤ 90.000	≤ 1.000							
4	Not defined	Not defined	≤ 10.000							
5	Not defined	≤ 100.000								
Class	Particle concentration C _p in mg/m ^{3*}									
6		0 < C _p ≤ 5								
7		5 < C _p ≤ 10								
Х		C > 10								

Pressure dew point, in °C

For non frost protected air systems: Compressed air treatment with a desiccant dryer (down to -70 °C pressure dew point)



0	e.g. Consult KAESER regarding pure air and cleanroom technology
1	≤ - 70 °C
2	≤ – 40 °C
3	≤ – 20 °C
4	≤ + 3 °C
5	≤ + 7 °C
6	≤ + 10 °C
Class	Concentration of liquid water $\rm C_win~g/m^{3\star}$
7	C _w ≤ 0.5
8	0.5 < C _w ≤ 5
9	5 < C _w ≤ 10
Х	C _w ≤ 10
Oil	
Class	Total oil concentration (fluid, aerosol + gaseous) [mg/m ³]*
0	e.g. Consult KAESER regarding pure air and cleanroom technology
1	≤ 0.01
2	≤ 0.1

	X			> 5.	0		
*		o conditione 20°C	4	har(a)	00/	humidity	



≤ 1.0

≤ 5.0

HPC Compressed Air Systems, Victoria Gardens, Burgess Hill, West Sussex RH15 9RQ Tel: 01444 241671 Fax: 01444 247304 E-Mail: info@hpcplc.co.uk www.hpccompressors.co.uk